

# Lighting, Fixtures and Equipment

CONTROL				
1	ETC Express 48/96 lighting console			
	DIMMERS			
8	Stand Act 6 DMX dimmer (48 10amp Channels all together)			
3	Zero88 Beta pack (18 10amp Channels all together)			
	FOLLOW SPOTS			
2	Selecon performer 1200W (balcony left & right)	1,200W		
1	Robert Juliat Alex tungsten 2500W (control room)	2,500W		
	FRESNEL			
8	Strand Harmony Fresnel + barn doors	1,000W		
8	Strand Patt743 Fresnel 1000W	1,000W		
3	Strand minim F (650W)	650W		
	PAR			
22	ETC Source Four PAR EA	750W		
5	Par 64 Long nose Cans black	1,000W		
FLOOD				
7	Strand Nocturne 4-cell	500W		
4	Strand Nocturne 1-cell	1,000W		
4	Acclaim cyc flood 1-cell	500W		
	PROFILE			
4	ETC Source Four JR Zoom 25" - 50"	575W		
4	Strand Cantata 18/32 Profile	1,200W		
2	Strand Harmony 15/28 Profile	1,000W		
4	Strand Harmony 12 Profile	1,000W		
8	Strand Leko 40	1,000W		
	OTHER			
1	15" mirror ball + motor			
1	Fibre optic star cloth fixed to back tabs (10m x 5m)			



## 15Amp Pre wired bars/circuit locations to dimmer room

	STAGE SIDE	
LX Bar 1	16 circuits (no75 - 90)	250KG load
LX Bar 2	12 circuits (no91 - 102)	250KG load
LX Bar 3	9 circuits (no103 - 111)	250KG load
Patch Box	Moveable to any upstage bar	
Stage left cyc wall	3 circuits (no122 - 124)	
Stage right cyc wall	3 circuits (no131 - 133)	
Stage left mid wall	3 circuits (no119 - 121)	
Stage right mid wall	3 circuits (no128 - 130)	
Stage left front wall	3 circuits (no116 - 118)	
Stage left front wall	3 circuits (no125 - 127)	
	FRONT OF HOUSE	
Foot of stage	3 circuits (no134 - 136)	
LX Bar 1	10 circuits (no65 - 74)	250kg load
<b>5 Stage left upright bars</b> 6 circuits per bar (no1 - 30)		
<b>5 Stage right upright bars</b> 6 circuits per bar (no31 - 60)		
Balcony back wall	4 circuits (no137 - 140)	
Control room	4 circuits (no141 - 144)	



## DMX Patch bays

STAGE SIDE				
Stage Right Front Wall	1 5 pin XLR Out	From Dimmer room		
Stage Right Centre Wall	1 5 pin XLR Out	From Dimmer room		
Stage Left Front Wall	1 5 pin XLR Out	From Dimmer room		
Stage Right Back Wall	1 5 pin XLR Out	From Dimmer room		
Stage Left Back Wall	1 5 pin XLR Out	From Dimmer room		
Foot of Stage	1 5 pin XLR Out	From Dimmer room		
Stage Left Front Wall	1 5 pin XLR In	To Dimmer room		
Stage Left Front Wall	2 5 pin XLR Out	From Back of hall		
LX Bar 1	1 5 pin XLR Out	From Dimmer room		
LX Bar 2	1 5 pin XLR Out	From Dimmer room		
LX Bar 3	1 5 pin XLR Out	From Dimmer room		
FRONT OF HOUSE				
LX Bar 1	1 5 pin XLR Out	From Dimmer room		
Control Room	1 5 pin XLR in	To Dimmer room		

## Back stage communications

1	Stonewood Audio	Power supply (Locating in control room)
2	Stonewood Audio Granite CLS1	Single channel speaker station
4	Stonewood Audio Granite CBP1	Single channel belt pack
5	Stonewood Audio Granite SA-CHS1	Single muff headset



#### **Constant Power Locations**

	STAGE SIDE	
Stage left front wall	1	63Amp three phase
	1	32Amp Single phase
	2	13Amp
Stage left back wall	2	13Amp
Stage right mid wall	4	13Amp
	FRONT OF HOUSE	
Foot of stage	4	13Amp
Main hall FOH left	4	13Amp
Main hall FOH right	6	13Amp
Main hall back	10	13Amp
Balcony back wall	6	13Amp
Control room	14	13Amp

### Stage Drapes and tabs

TABS & BORDERS				
LOCATION CONTROL CO		CONTROL LOCATION		
Front of house RED	Electronic	Downstage left, Downstage right, Control room		
Downstage BLACK	Manual winch	Downstage right wings		
Upstage Black	Manual winch	Upstage right wings		
Back cyclorama wall	Manual pulley	Back wall right wings		
	SWIPE	TRACK		
In front of downstage Black tabs		Static Loaded from gantry Stage Left		
Behind downstage Black Tabs		Static Loaded from gantry Stage Left		
In front of upstage Black tabs		Static Loaded from gantry Stage Left		
Additional length with clamps		Can be moved to any Hemp Line		
LEGS & BORDERS				
Between downstage and up	stage tabs	Static hemp line stage right wings		
Between upstage tabs and	cyclorama	Static hemp line stage right wings		



## Hemp Lines (all have 65KG load limit)

	BETWEEN DOWNSTAGE TABS AND UPSTAGE TABS			
6	6 Hemp line stage right wings (2 in use for legs and borders)			
BETWEEN UPSTAGE TABS AND CYCLORAMA				
10	Hemp line stage right wings (3 are in use for legs and borders)			

#### Sound equipment

	MIXING DESK			
1	Alien and heath ml300	Locating in control room (can be moved to back or front of hall given prior notice)		
1	Electronic	Single channel belt pack		
1	Sound craft spirit F1	Mobile PA system		
	AMPLIFIERS	(NOT TO BE MOVED)		
1	Crown Micro Tech 3600VZ	FOH Left & Right		
1	Crown Micro Tech 1200	FOH centre fill & Balcony centre fill		
1	Crown Micro Tech 1200	Balcony Left & Right		
1	QSC RMX 2450	Left & Right Bass Bins		
1	Lab.Gruppen Lab 1200C	(4 Channel) Stage Monitors		
1	Mobile PA system			
1	Avx Pda1000/2	Induction Loop Driver		
	SPEAKER PROTECTION AND CROSSOVERS (NOT TO BE MOVED OR BYPASSED)			
1	Formula sound guardian gx4 mk2	FOH		
1	Nexo ps15 analogue TD controller	FOH Left and Right		
2	Nexo ps10 analogue TD controller	Balcony Left, Right and Centre Fill		



## Sound equipment

	SPEAKERS			
2	Nexo ps15	Left & right front of house (2000W) (Not to be moved)		
3	Nexo ps10	Balcony Left, Right & centre fill (1250W) (not to be moved)		
1	Martin Audio WTUB	FOH centre fill (200W, 800W Peak) (not to be moved)		
2	Yamaha sm12V	Left & right stage monitors (700W)		
4	Thomann (the box) TP18/600	Bass bins (installed on prior request)		
4	Thomann (the box) TP12/300	Used for spare midrange tops		
2		Mobile PA system		
	PROCESSORS Located in control	room (can be relocated with prior notice)		
2	Sabine GRQ3102 EQs	FOH left & right/ FOH & Balcony centre fills (not to be moved)		
2	Symetrix 402 delay	Balcony left and right (not to be moved)		
1	Crown Micro Tech 1200	Main centre fill & Balcony centre fill		
1	Crown Micro Tech 3600VZ	Left & right stage monitors		
1	Lexicon MX200	Dual Reverb/Effects Processor		
1	Lexicon MX300	Stereo Reverb Effects Processor		
	MICROPH	IONES WIRELESS		
8	Sennheiser EW100 reciever	6 receivers located in control room, 2 receivers located in mobile PA (all receivers can be relocated with prior notice)		
4	Sennheiser hand held	Vocal hand held transmitter		
6	Sennheiser SK100 EW300 body pack G2	Body packs transmitter		
6	Sennheiser head worn capsule	For use with Sennheiser body pack transmitters		
3	Sennheiser black lapel capsule	For use with Sennheiser body pack transmitters		
	MICROF	PHONES WIRED		
4	Audio Technica atm650	Hypercardioid dynamic instrument microphone		
1	Audio Technica atm710	Cardioid condenser handheld		
2	Audio Technica atm33a	Cardioid condenser		



### Sound equipment

1	Audio Technica pro41	Cardioid dynamic hand held microphone			
5	Audio Technica AT815b	Shotgun microphone			
3	Shure SM58	Cardioid, unidirectional dynamic vocal microphone			
3	T.bone MB85 beta	Supercardioid dynamic microphone			
1	T.bone MB75	Cardioid dynamic microphone			
2	AKG C451E C 451 E	Cardioid condenser (old taped)			
1	Crown CM-200A	Cardioid condenser microphone			
2	Samson CM12C BK	Cardioid condenser hanging microphone			
	DIRECT INJECTION BOX				
4	Stage line dib100	Passive			
	AUDI	O PLAYBACK			
1	Rotel RD-955AX	Stereo cassette deck			
1	Dual CD player	Mobile PA system			
1	Dual tape deck	Mobile PA system			
1	Numark CDN450	Dual MP3/CD Player			

### Sound Patch bays

STAGE SIDE				
Stage left front wall	12 3 pin XLR sends	To control room		
	2 3 pin XLR returns	From control room		
	1 speaker con	To stage monitor amp		
	1 coms	To control room		
Stage left back wall	1 speaker con	To stage monitor amp		

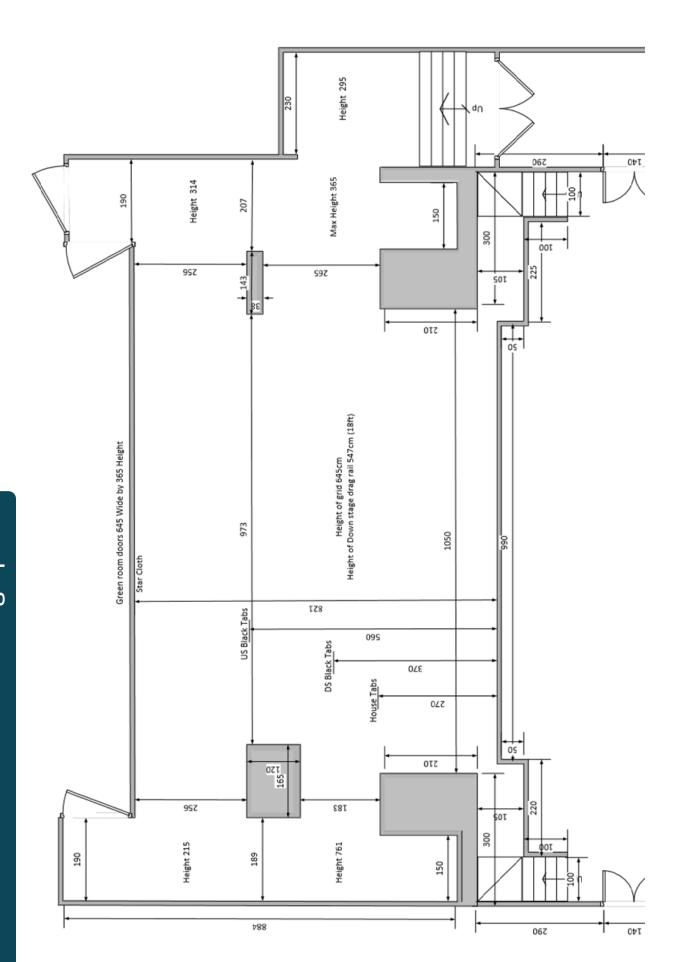


## Sound Patch bays

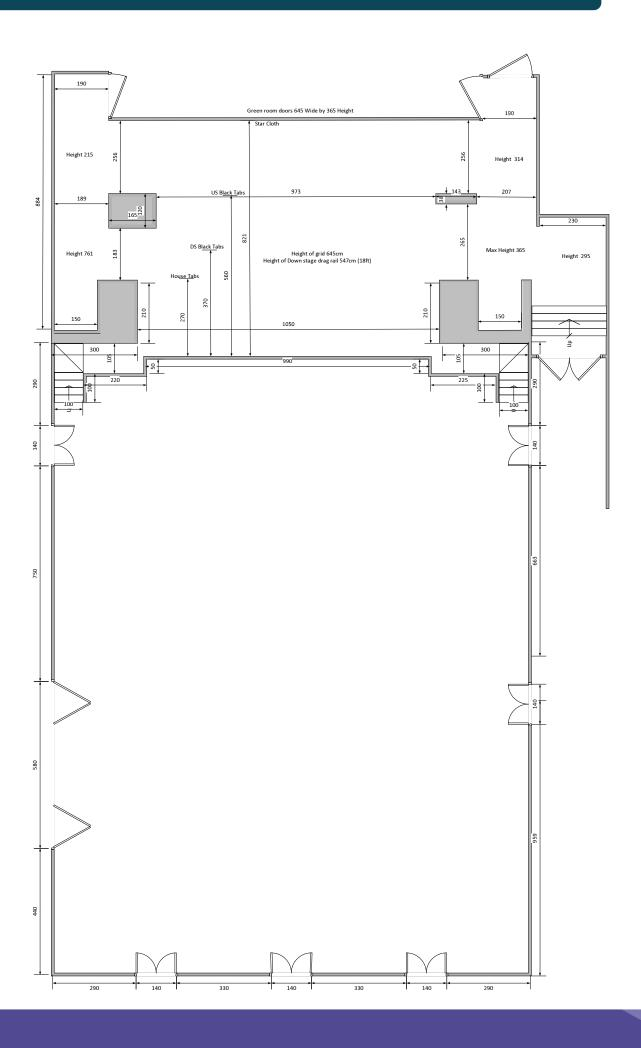
STAGE SIDE				
Stag	Stage right front wall 12 3 pir		n XLR sends	To control room
		2 3 pin	XLR returns	From control room
		1 spea	ker con	To stage monitor amp
		1 coms		To control room
Stag	e right back wall	1 spea	ker con	To stage monitor amp
			FRONT OF HOUSE	
Main	hall left	1 3 pir	n XLR sends	To control room
Main	hall right	1 3 pir	n XLR sends	To control room
Main	hall back	1 hart	ing connector	To control room
Fron	t of stage	1 Spea	aker con	Sub Bass Amp
	PRODUCTION CAT6 ETHERCON PATCH			
1	Control Room		Stage left Front Wall	
1 Control Room		Stage Right Front Wall		
1 Control Room		FOH LX bar		
1 Control Room		Dimmer Room		
3 Back of hall stage		Left Front wall		

## Pyrotechniques

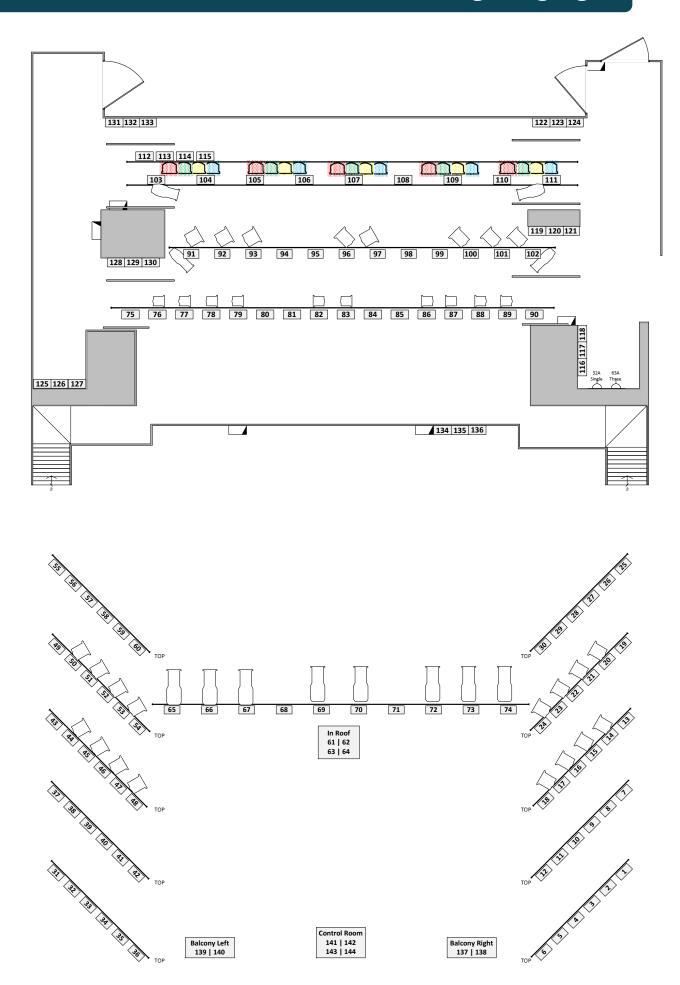
HARDWARE	
1	LeMaitre prostage 6-way controller
6	LeMaitre flash pod standard - This is a exasperate item Selection of pyro leads of varying length
2	LeMaitre Flash Pod Angled
PATCH BAYS	
1	Control room to down stage right
1	Control room to down stage left
	Given prior notice pyrotechnics can be cabled anywhere in the hall (health and safety permitting



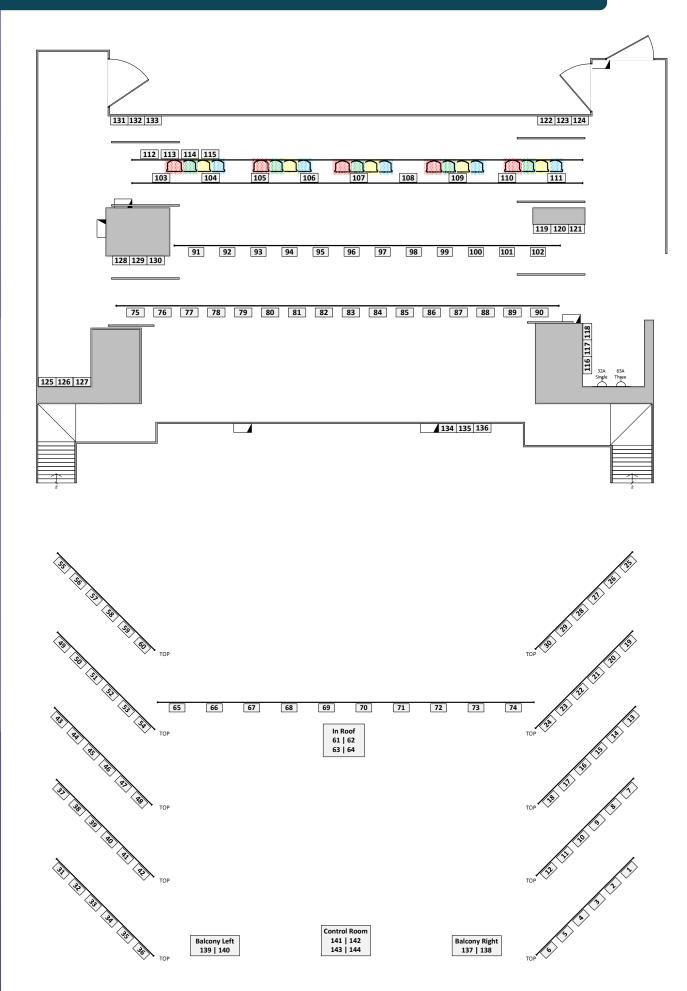
#### Ellesmere Port Civic Hall - Main Hall Dimensions



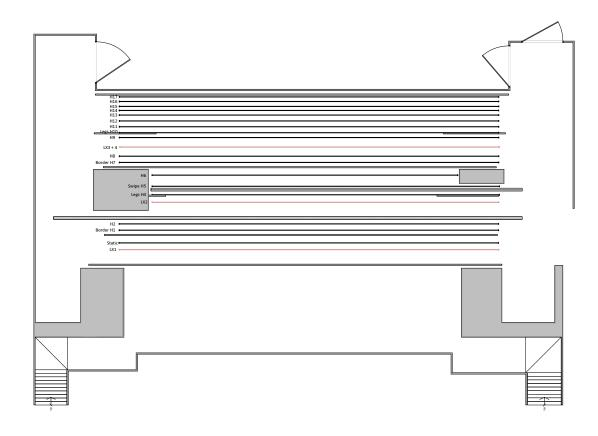
#### Ellesmere Port Civic Hall - Default Lighting rig



#### Ellesmere Port Civic Hall - Empty Lighting rig



#### Ellesmere Port Civic Hall - Suspension layout



#### Ellesmere Port Civic Hall - Bar dimensions

